



## 820 i. The Power to Power

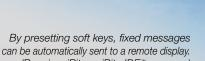
## How can Z help you?

To gain the competitive edge in today's fast-paced business environment, you need cost effective solutions that not only optimize your processes, but also provide an intelligent, flexible migration path. Meet the Rice Lake 820i.

#### Much more than a basic weight indicator

The 820i revolutionizes basic instrumentation programming, allowing for more affordable serviceability and programming support. Unlike many programmable indicators, the 820i features an intuitive user interface that enables users to automate formula selection, batch start up, data recall, or any frequently used process with the push of a button. With the 820i on board,

increasing accuracy and improving the efficiency of any weight-related process has never been easier.



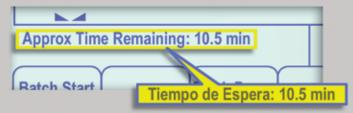


#### **Automate your process with** programmable prompts

Customized scrolling prompts guide operators through functions such as entering the truck ID.



Programmable setpoints show you what stage your process is in and when to add a product.



Display prompts in any Latin-based language.

The ultimate user-interface! Character sizes are .75 inches for 1 scale or .5 inches for 2 scales

**Prompting** Customized scrolling prompts guide operators through functions

Soft keys

Multiple, user-defined and preset functions are available simultaneously through five convenient soft keys with easy-to-read tabs

Control screen intensity Display key provides quick contrast adjustments for maximum readability in any environment



## Batching to the power of $\boldsymbol{\mathcal{L}}$

In any batching application, it's a challenge to provide accurate, quality products while attempting to reduce costs.

Fortunately, there's an HMI indicator/controller that will keep your process on target—the 820i.

The 820i gives you instant access to frequently used functions such as selecting a formula or starting a batch with programmable soft keys.

Configure up to 100 setpoints to operate as freerunning, sequenced or latched; and customize setpoints with weight-based or event and actiondefined triggers.

The 820i can batch in gross weight, net weight, percent of target or by time. Precise batching and consistent quality are attained by using automatic learning or flow preact.

With open connec ing interfaces, 82 Repeatability, tig tion, system integ ease of use — that



# ersonalize your Process.



Nav-pad
Convenient navigation
pad increases efficiency
and accuracy

Stainless steel domed switches Heavy-duty tactile keys feature stainless domes tested to over five million actuations

Event Sequential Protocol

The most advanced processing technology in the industry

NEMA 4X/IP66 Heavy-duty, stain

Heavy-duty, stainless steel enclosure for enhanced protection in harsh environments



A two-scale display gives you the options of viewing one or two scales at a time. The analog input and thermocouple option card lets you monitor weight, temperature or other sensors simultaneously.

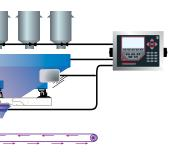


Onboard data storage lets you store, track and transmit weight information with your 820i. Alibi software lets you recall and print previous transactions.



With two standard serial communication ports and 20 configurable custom print formats, designing custom labels and tickets to include logos, IDs, net weight, bar codes, and more is easy with the 820i.

#### tivity to the most popular network-0i system integration is seamless. hter quality control, waste reducgration, increased productivity and at's the *power* of the 820i.

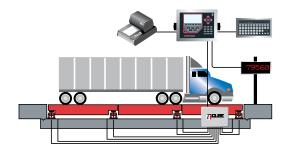


### Streamline your truck scale operation

At the edge of an enterprise...that's where you'll find most truck scales. While it appears the truck scale is on the outskirts, it's actually a central and vital component to the entire operation. After all, it's often the first thing raw materials cross coming into a facility, and the last thing finished goods cross going out. That in itself makes it a powerful piece of equipment, requiring an equally powerful and flexible management solution like the 820i.

When specific events are defined, you can expedite the flow of traffic by controlling signal lights, operator prompts, and load filling/discharging.

Built-in software functionality includes programmability for alibi tracking, local-remote and multi-range (interval) weighing. Additionally, the 820i conveniently stores up to 1,000 truck inbound records for recall at any time. With six truck modes and keyed tares, the 820i simplifies your truck scale data management.





#### Visit www.ricelake.com

to learn how easy it is to program the 820i.





## ROGRAMMABLE HMI INDICATOR/CONTROLLER

#### Standard Features

- Large (4.6 in W x 2.2 in H, 320 x 156 pixel) back-lit LCD display
- Weight display is .5 in or .75 in
- Display up to two scales (scale 1, scale 2 and total)
- Five user-defined soft keys
- Weight or millivolt calibration with linearization and geographical compensation
- NEMA4X/IP66 stainless steel enclosure
- Selectable A-D measurement rate up to 960/second
- Power for 16, 350  $\Omega$  load cells total
- 100 setpoints latched or free-running
- Peak hold

- · Rate of change
- Local/remote keypress operation
- Audit Trail Tracking & Alibi Storage
- One option slot for pluggable options
- 1,000 ID truck register for in/out weighing
- iRite or IDE programmable
- User programmable 256K flash memory
- Onboard data storage 190K
- Multiple Range/multiple Interval
- 20 auxiliary print formats

#### **Specifications**

Display Viewable area: 4.6 inW x 2.2 inH (116 W x 55 mm H),

320 x 156 pixel VGA Liquid Crystal Display (LCD) module with adjustable

**Excitation Voltage:** 10 VDC, 16 x 350  $\Omega$  load cells A/D Sample Rate: 7.5 to 960 Hz, software selectable

Resolution: 8.000.000 counts, 23 bit

Two ports on CPU board support up Serial Ports:

to 115,200 bps

Digital I/O: Eight channels on CPU board Circuit Protection: RFI, EMI, ESD Protection Line Voltages: 115 or 230 VAC, 50 or 60 Hz **Operating Temperature:** 

Legal: 14°F to 104°F (-10°C to +40°C) Industrial: 14°F to 122°F (-10°C to +50°C)

#### **Options/Accessories**

- Digital I/O, 24 channel
- Dual-channel serial, 20mA, RS-232, RS-485
- Single-channel analog output selectable (0-10V, 0-20 mA)
- Dual-channel analog output selectable (0-10V, 0-20 mA)
- Analog input +/-10VDC, 0-20mA and Thermocouple
- USB Port (PC connection only-replaces serial port)
- Fiber optic board
- Sunlight viewable display

#### **Communication protocol cards**

- DeviceNet
- EtherNet IP
- Remote I/O
- Ethernet TCP/IP
- Profibus DP Wireless LAN
- Control Net

Measurement

## RS-232 RS-485 20mA









## **Panel Mount**

**Enclosure Options** 

**Universal Mount** 

Common Applications

Confined space Data entry

Model Specific Features

General purpose indoor

360° mounting configuration

Accommodates one option

#### Common Applications

Process control

card internally

- Retrofit existing panels
- Custom consoles

#### Model-Specific Features

- Optimizes panel space
- Accommodates one option card internally



A = 10.8 in

B = 5.3 in

C = 10.9in

A = 9.2 inB = 5.2 in C = 11.6 in

#### **Approvals**





UK 2658 T 5692



Canada Approved AM-5126 n<sub>max</sub> = 10,000 Class III/IIIHD













#### Looking for even more programming power and flexibility?

Ask your Rice Lake distributor about the incredibly flexible, infinitely expandable, high-speed programmable 920i HMI indicator/controller.

Rice Lake Weighing System Distributor for Australia. For sales of new equipment or spare parts please contact our support team at sales@associatedscales.com.au.



Associated Scale Service Pty Ltd Unit 4/47 Learoyd Rd Acacia Ridge Brisbane.Qld 4110 • Australia TEL: +61732720077

FAX: +61732720363

subject to change without notice

Rice