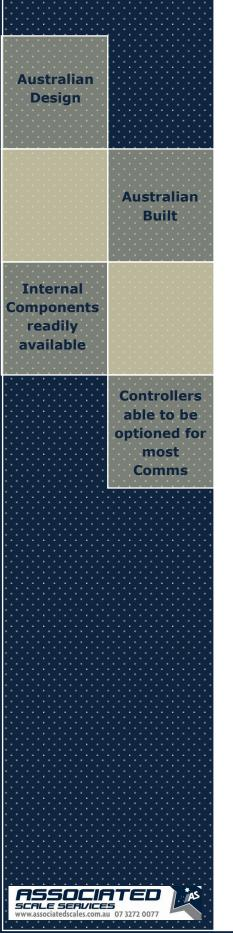

Belt Weighing System





ASBW Belt Weighing System

Description



Custom Built at the cost of an off the shelf Belt Weighing System (Note: Rollers/Idlers are not included in the standard set up)

> Associated Scale Services Pty Ltd Ph:+61 (0)7 3272 0077 Email: info@associatedscales.com.au Web: www.associatedscales.com.au

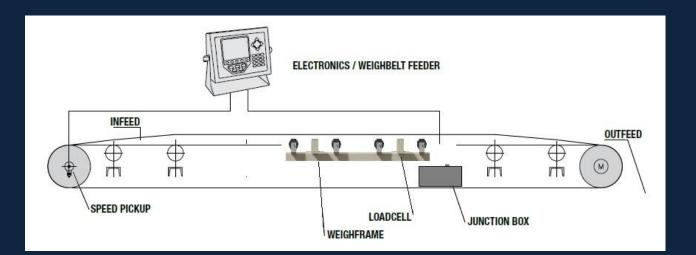
Specifications

Capacity	Designed to suit
ldler	2 idler / 3 idler / 4 idler
Load Cells	ANYLOAD 101BH (readily available through Associated Scale Service)
Display Type	Ricelake 920i / GSE 662
Power	240VAC (Clean power - UPS is recommended)

The ASBW consists of a sub frame designed to fit directly into the existing system with the idler system fitted within the frame.

Each idler is supported by 2 S type load cells in a

For a full quotation please refer to questionnaire ASBW-02. The information gathered will assist the sales engineer to quote the relevant system.





Associated Scale Services Pty Ltd Ph:+61 (0)7 3272 0077 Email: info@associatedscales.com.au Web: www.associatedscales.com.au



Associated Scale Services Pty Ltd Ph:+61 (0)7 3272 0077 Email: info@associatedscales.com.au Web: www.associatedscales.com.au